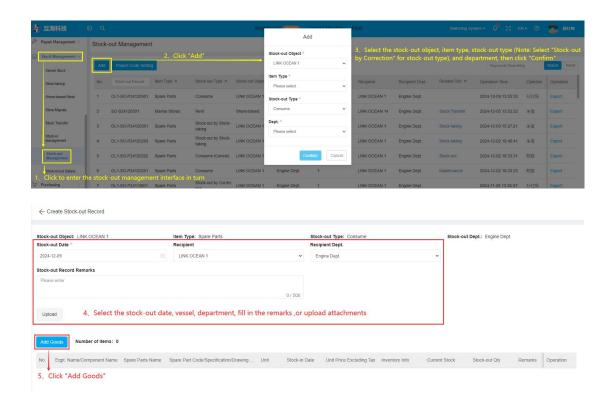
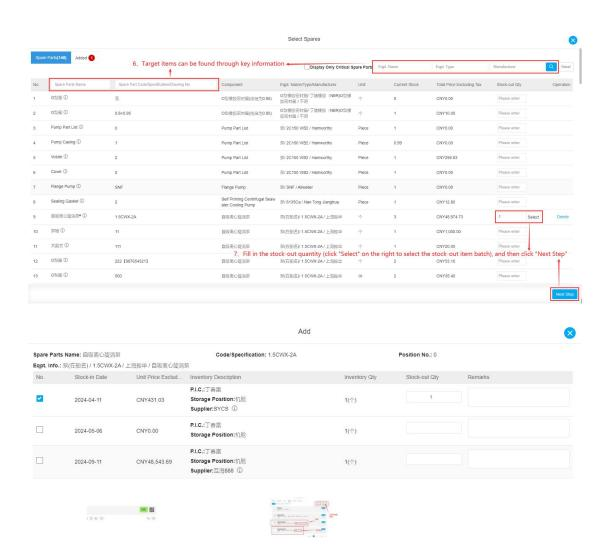
## How to handle duplicate (error) stock-in or stock-out on the web (document)

When users mistakenly operate duplicate stock-in items, they can select "Stock-out by Correction" as the stock-out type on the "Stock Management  $\rightarrow$  Stock-out Management" interface. When users mistakenly operate duplicate stock-out items, they can select "Stock-in by Correction" as the default stock-in type on the "Stock Management  $\rightarrow$  Stock-in Management" interface.

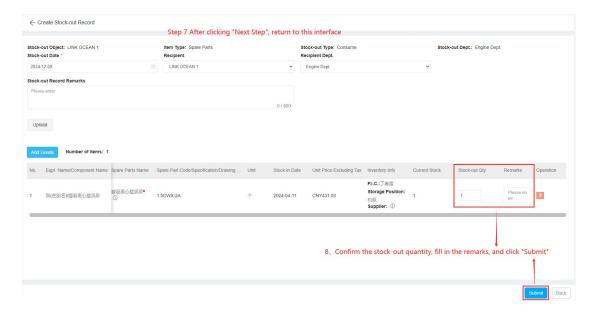
This document introduces the example of repeat storage and stock-out by correction.





Step 6: Users can select the stock-out batch as needed. If not selected, the system defaults to selecting stock-out items based on the principle of first-in, first-out. After selecting the stock-out item batch, click\* Confirm\*





## Next step:

After the approval of the stock-out sheet, the inventory of previously overstocked items will be automatically deducted!

Summary: When there is an excess of inbound inventory, there will be outbound; when there is an excess of outbound inventory, there will be inbound!