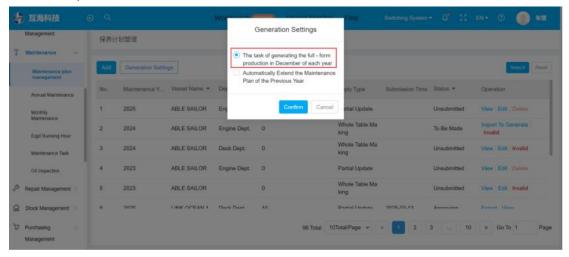
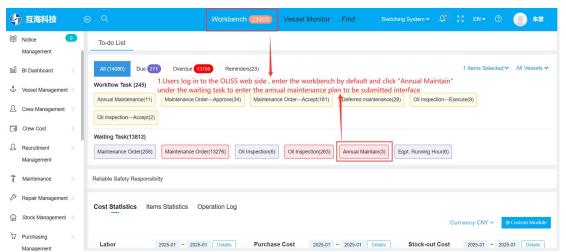
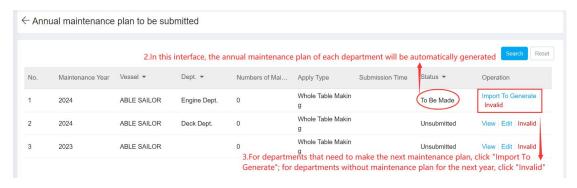
How to make the next year maintenance plan (Document)

If the generation setting of maintenance plan management is checked "The task of generating the full - form production in December of each year", at the end of each year (December), the system will automatically generate the "to be made" task of the next years maintenance plan. At the same time, there will be an intelligent reminder on the workbench of relevant personnel.

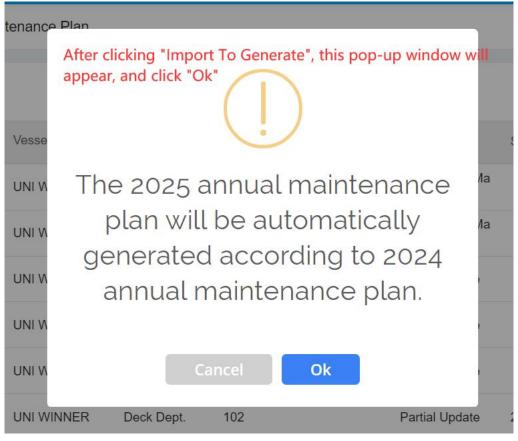


Users log in to the OLISS web side, enter the workbench by default and click "Annual Maintain" under the waiting task to enter the annual maintenance plan to be submitted interface. In this interface, the annual maintenance plan of each department will be automatically generated. For departments that need to make the next maintenance plan, click "Import To Generate"; for departments without maintenance plan for the next year, click "Invalid".





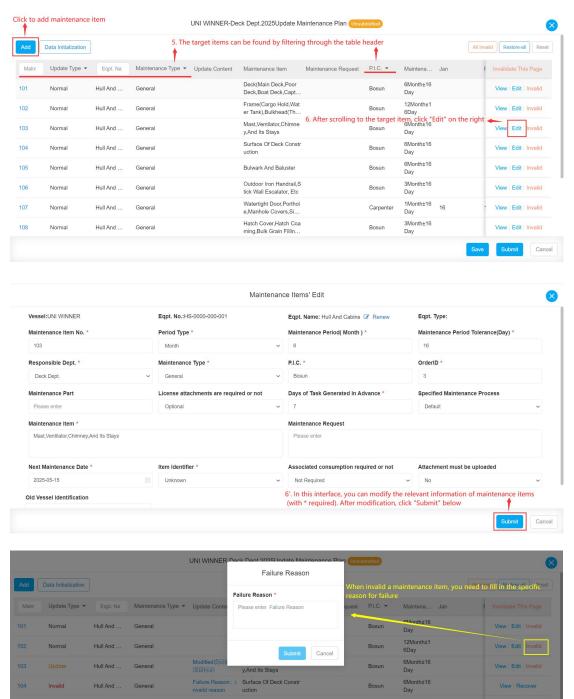
After clicking "Import To Generate", confirm the popup click "OK", the system will automatically generate the number of maintenance items, at the same time it will become "View | Edit" status, if you need to modify / invalidate some maintenance items, click "Edit" into the update maintenance plan interface.

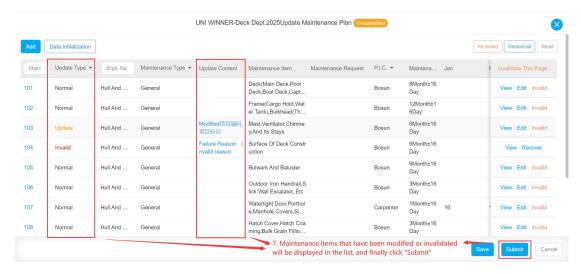




In this interface, click "Add" to add a new maintenance item. If there are many maintenance items, you can find the target item through the table head filter. After finding the target item, click "View" / "Edit" / "Invalid" on the right to conduct the corresponding operation. If the

add/ edit/ invalid maintenance items have been operated, the update type and update content will be displayed in the list, and finally click "Submit".





Next Step:

After the annual plan maintenance form is submitted for approval, the approval progress can be checked by screening the ship and status in the interface of the management annual maintenance plan.

If approved, the maintenance plan for the next year will be regenerated according to the approved content;

If the approval is rejected, users can click "Remake" on the interface of the management annual maintenance plan.

